KALLI 080 BEAM D

- fixing by others

لا ….. 0

6

Dimensions w 90 ⋅ h 110 Weight 4.7kg/m



Mounting: Rod

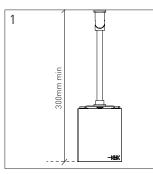
Ë

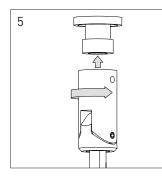
A

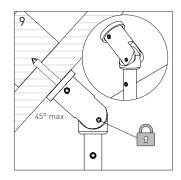
2

6

10



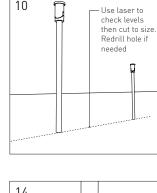




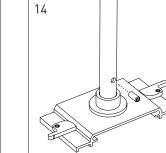
Ø

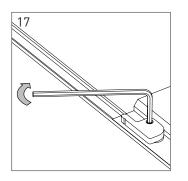
13

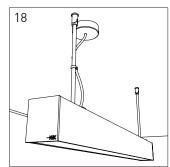
Ye

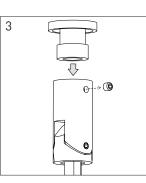


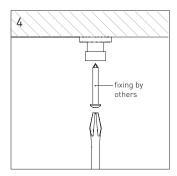
J

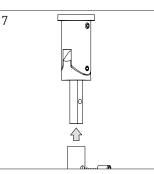


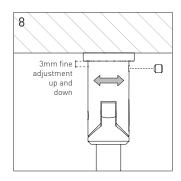


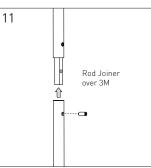


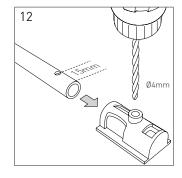


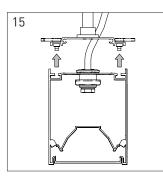


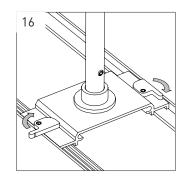












For commercial and industrial use only, the light source contained in this luminaire shall only be replaced by the manufacturer or the service agent or a similar qualified person.