Instruction Sheet

150 Beam · Mounting · Rod

3

7

11

15

drill bit

Ø4mm

0



 \cap

fixing by others

4

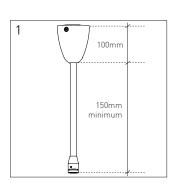
8

12

screws

hold

rod in place while drilling



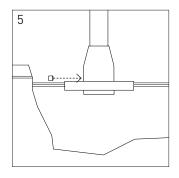
Systems

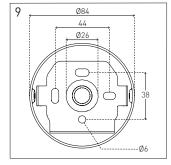
2

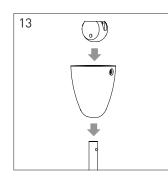
6

Ć

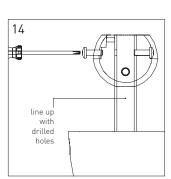
10



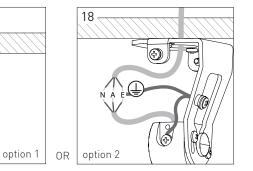


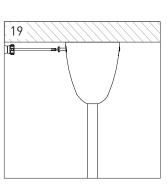


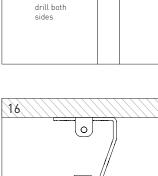
17

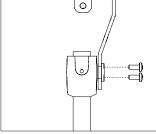


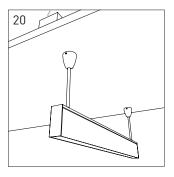
O











For commercial and industrial use only, the light source contained in this luminaire shall only be replaced by the manufacturer or the service agent or a similar qualified person.